



## Map of the book

Hello (pages 4–9)					
Vocabulary red, blue, green, orange, purple, yellow	<b>Grammar</b> Hello! What's your name? I'm	Story and value The water hole Saying Sorry	Thinking skills Associating silhouettes with objects		

**Song:** What's your name?

<ul> <li>bag, rubber, Open Close Lending</li> <li>book, desk Pick up Put</li> <li>one, two, three, four, five, six</li> </ul>	<ul> <li>Paying attention to visual details</li> <li>Associating objects with actions</li> </ul>	
---	--	--

2 My family (pages 20–29)					
Vocabulary grandpa, grandma, mum, dad, sister, brother	<ul> <li>Grammar</li> <li>This is my (brother), (Tom).</li> <li>This is my (book).</li> </ul>	<b>Story and value</b> <i>The sandwiches</i> Sharing	<ul> <li>Thinking skills</li> <li>Counting</li> <li>Understanding family relations</li> </ul>	<b>English for school</b> <b>Social science:</b> Families	
<b>Song:</b> We're t	the royal family!		🕨 Creativity	<b>&gt;</b> Revision	

My face (pages 30-39) 3 Vocabulary Grammar Story and value **English for school** Thinking skills • I'm/You're (angry, eyes, ears, nose, The monster • Comparing and Music: face, teeth, analysing visual Music and feelings happy, sad, scared). Don't play tricks mouth • Are you (angry)? information Yes, I am. / No, I'm • Empathising with not. others **> Song:** Hey, little clown **>** Creativity **Revision** 

4 Toys (pages 40–49)					
<ul> <li>Vocabulary</li> <li>ball, kite, rope, teddy bear, doll, plane</li> <li>seven, eight, nine, ten</li> </ul>	<mark>Grammar</mark> I've got a (ball).	Story and value The ball Working together	<ul> <li>Thinking skills</li> <li>Counting</li> <li>Paying attention to visual details</li> </ul>	English for school Physical education: Let's play outside!	
<b>Song:</b> I've go	ot a ball		Creativity	<b>Revision</b>	

Vocabulary bath, cupboard, bed, sofa, table, armchair	<ul> <li>Grammar</li> <li>in, on, under</li> <li>The (doll) is in the (bath).</li> </ul>	<b>Story and value</b> <i>The cap</i> Listening to people	<ul> <li>Thinking skills</li> <li>Paying attention to visual details</li> <li>Paying attention to details in instructions</li> </ul>	English for school Geography: Homes
<b>&gt;&gt; Song:</b> Tidy u	p!		🕨 Creativity	<b>P</b> Revision
Vocabulary cat, horse, cow, dog, rabbit, sheep	Cl'M (pages 60–69) Grammar • (two) sheep, three (cat)s, I like (cats) • My favourite colour is (blue) /	Story and value I like your colours! Paying compliments	<ul> <li>Thinking skills</li> <li>Counting</li> <li>Remembering details from a story</li> <li>Associating animals with habitats</li> </ul>	English for school Biology: Animals
<b>Song:</b> The ar	(toys) are (planes).		Creativity	Revision

7 I'm hungry! (pages 70–79)				
Vocabulary carrots, sausages, apples, cakes, ice cream, chips	<ul> <li>Grammar</li> <li>I like / don't like (carrots).</li> <li>I like / I don't like (blue / cats / dolls).</li> </ul>	Story and value Cakes and ice cream Don't be greedy	<ul> <li>Thinking skills</li> <li>Identifying missing details</li> <li>Associating food with its source</li> </ul>	English for school Science: Our food
<b>Song:</b> I don't like chips			下 Creativity	🕨 Revision

8 All aboard! (pages 80-89)					
Vocabulary boat, train, car, scooter, bus, bike	<ul> <li>Grammar</li> <li>I'm driving / flying / riding / sailing</li> <li>flying a kite, swimming, climbing a tree, running, brushing my teeth, washing my hands</li> </ul>	<b>Story and value</b> <b>Oh what fun!</b> Saying Thank you	<ul> <li>Thinking skills</li> <li>Associating sound clues with silhouettes</li> <li>Paying attention to visual details</li> <li>Recognising shapes</li> <li>Counting</li> </ul>	English for school Maths: Shapes	
<b>Song:</b> We're l	naving fun!		🕨 Creativity	<b>P</b> Revision	

Party clothes (pages 90–99)					
Vocabulary hat, belt, boots, shirt, badge, shoes	<ul> <li>Grammar</li> <li>I like (biscuits, crisps, salad, sweets).</li> <li>I've got (apples and salad / a ball).</li> </ul>	<b>Story and value</b> <i>Nice work!</i> Tidying up	<ul> <li>Thinking skills</li> <li>Ranking in order of preference</li> <li>Associating outlines with objects</li> <li>Paying attention to visual details</li> <li>Recognising numbers</li> </ul>	English for school Art: Our clothes	
<b>) Song:</b> Oh wh	at a wonderful party!		🕨 Creativity	<b>Revision</b>	

Chants and songs: pages 100–102 Cut-outs: pages 103–112 Stickers: Centre section





•



## **1** Listen and point. Then listen and say the names.






## Listen and point.














Ask and answer.








Move a CD. Look and say the colours.




















Value: saying Sorry

## 1 My classroom





Listen and chant.

